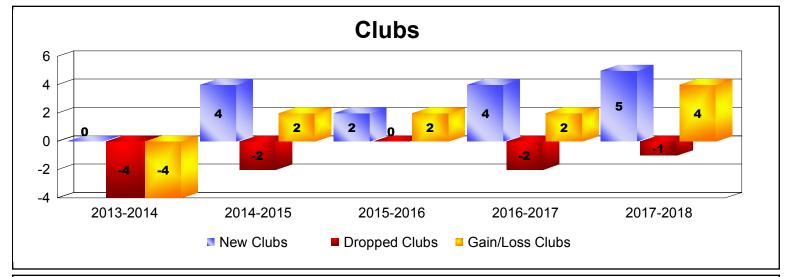
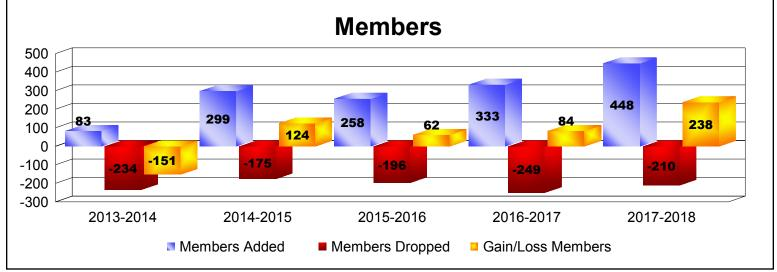
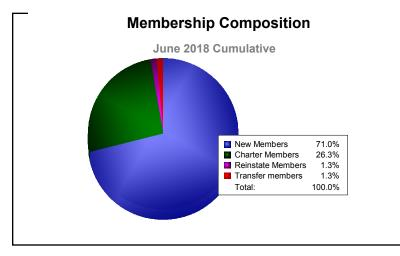
District 301 B2

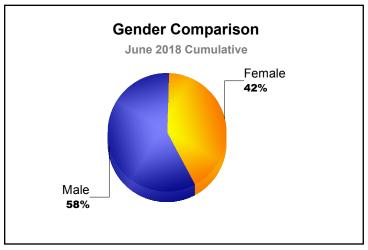
As of June 2018 Cumulative

Year	New Clubs	Dropped Clubs	Gain/ Loss Clubs	New Members	Charter Members	Reinstate Members	Transfer Members	Total Member Added	Total Members Dropped	Gain/ Loss Members
2013-2014	0	-4	-4	70	9	4	0	83	-234	-151
2014-2015	4	-2	2	182	99	18	0	299	-175	124
2015-2016	2	0	2	156	93	8	1	258	-196	62
2016-2017	4	-2	2	227	81	23	2	333	-249	84
2017-2018	5	-1	4	318	118	6	6	448	-210	238
Average	3	-2	1	191	80	12	2	284	-213	71









MBR0065 Page 1 of 1 8/27/2018 9:28:17AM